

Leading the Transformation.

Volkswagen Group Nordic Investor Update

Volkswagen AG & Volkswagen Financial Services

Investor Webcast with SEB, 25 November 2021

Disclaimer



The following presentations as well as remarks/comments and explanations in this context contain forward-looking statements on the business development of the Volkswagen Group. These statements are based on assumptions relating to the development of the economic, political and legal environment in individual countries, economic regions and markets, and in particular for the automotive industry, which we have made on the basis of the information available to us and which we consider to be realistic at the time of going to press. The estimates given entail a degree of risk, and actual developments may differ from those forecast. Any changes in significant parameters relating to our key sales markets, or any significant shifts in exchange rates or commodities relevant to the Volkswagen Group or deviations in the actual effects of the Covid-19 pandemic from the scenario presented will have a corresponding effect on the development of our business. In addition, there may be departures from our expected business development if the assessments of the factors influencing value enhancement and of risks and opportunities presented develop in a way other than we are currently expecting, or if additional risks and opportunities or other factors emerge that affect the development of our business.


We do not update forward-looking statements retrospectively. Such statements are valid on the date of publication and can be superseded.

This information does not constitute an offer to exchange or sell or an offer to exchange or buy any securities.



In Europe and North America, Volkswagen Group gains market share¹ Growth y-o-y, January to October 2021 vs. 2020



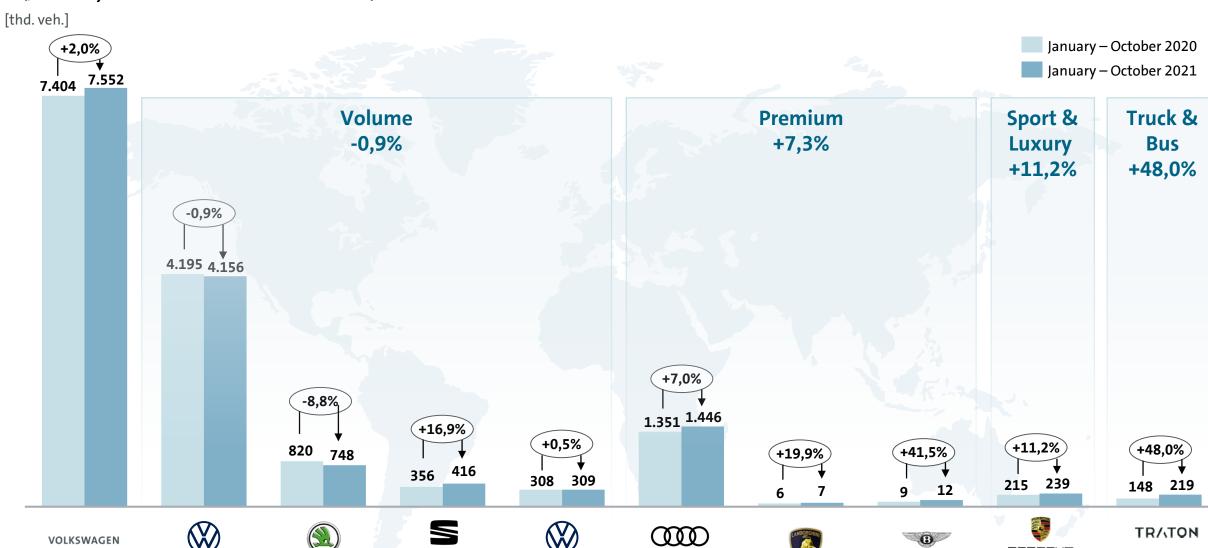


¹ Volkswagen Group Passenger Cars excl. Volkswagen Commercial Vehicles ² incl. LCV in North America & South America



Volkswagen Group – Deliveries to Customers by Brands ¹

(January to October 2020 vs. 2021)



Audi

Nutzfahrzeuge

SEAT

CUPRA

ŠKODA



PORSCHE

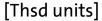
BUGATTI

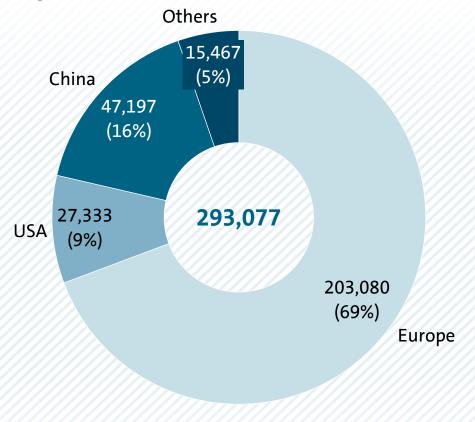
BENTLEY

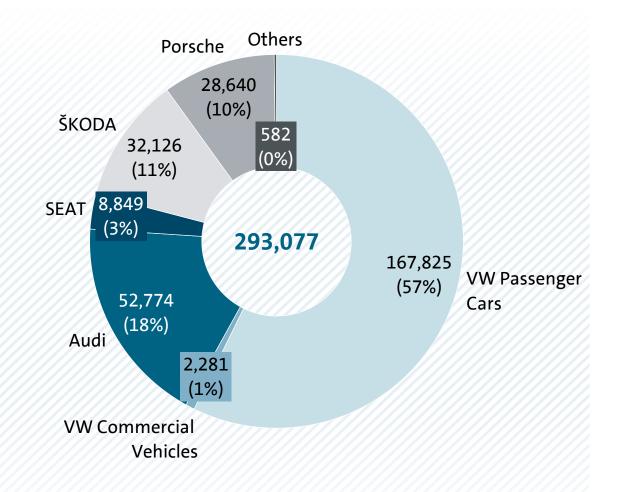
BEV ramp-up accelerates – deliveries doubled in Q3











6

¹ Europe: EU 27+2+UK, China: Incl. HK

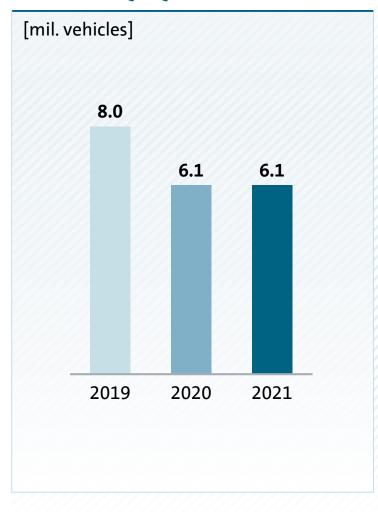




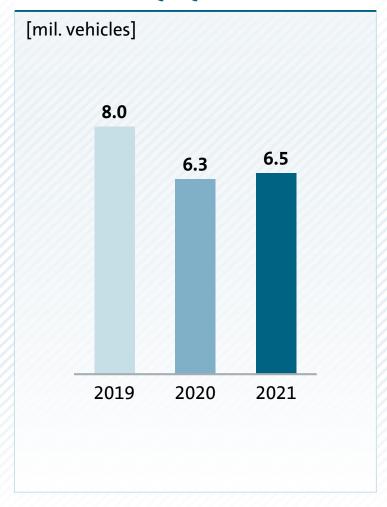
Financial Highlights – Volkswagen Group

January to September 2021 vs. 2020 vs. 2019

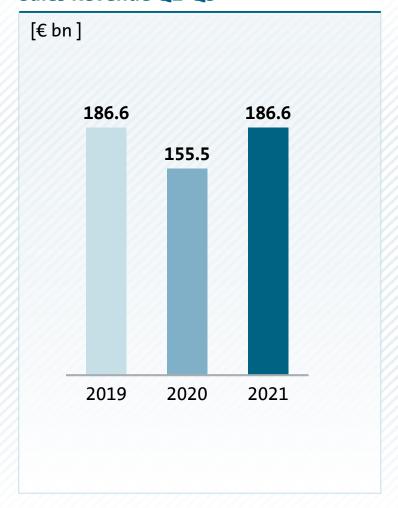
Production Q1-Q3



Vehicles Sales Q1-Q3



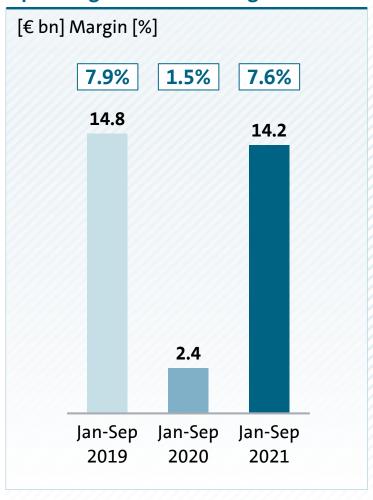
Sales Revenue Q1-Q3



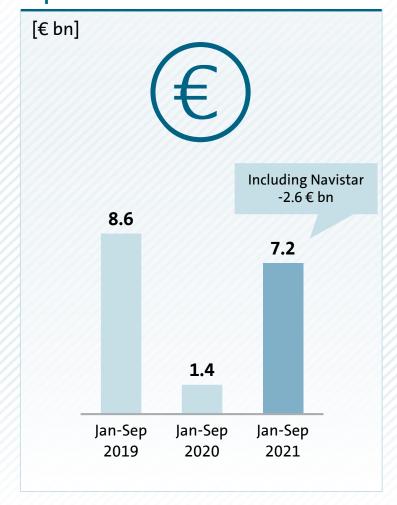
Strong Operating Result and Automotive Cash Flow developmentSafeguarding liquidity to finance future



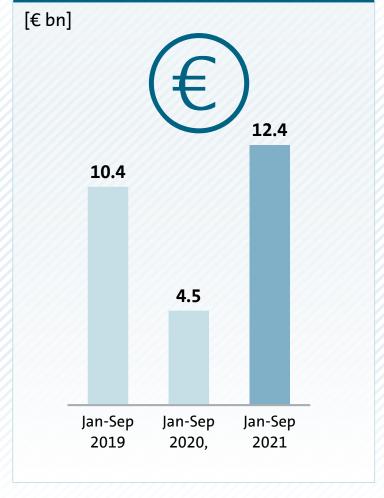
Operating Profit¹ and Margin



Reported Net Cash Flow



'Clean' Net Cash Flow²



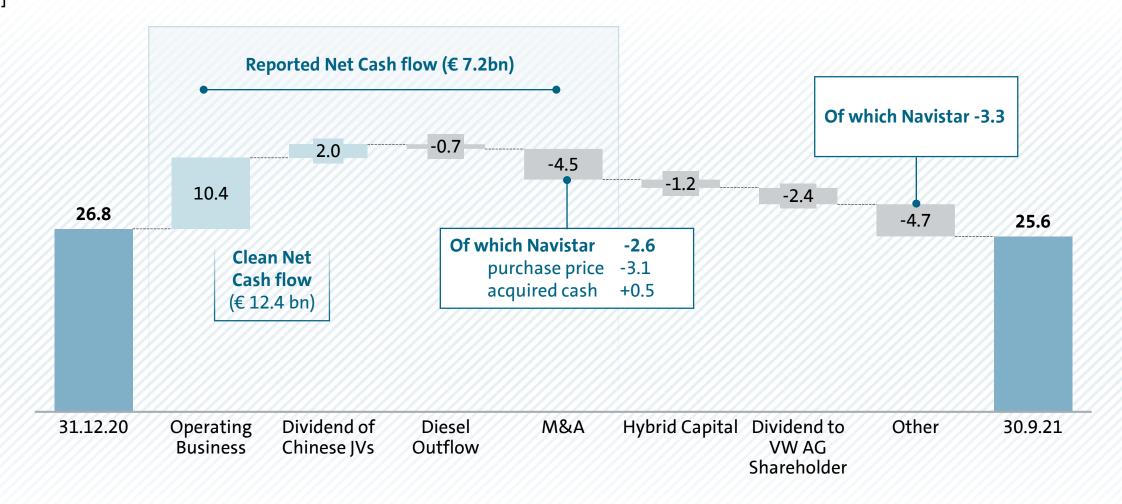
¹ before Special Items

² Reported net cash flow before M&A and Diesel

Automotive Division – Analysis of Net Liquidity¹ January to September 2021



[€ bn]



¹⁾ All figures shown are rounded, minor discrepancies may arise from addition of these amounts

Focus on cash flow



Net Cash Flow by Brands, € mil.

Net Cash Flow (inclu	uding Diesel Payout)	Diesel Payout
Volkswagen Passenger Cars	-1.173	-453
SEAT	147	
Škoda	321	
Volkswagen Commercial Vehicles	343	
Audi	7.917	-36
Bentley	367	
Porsche Automotive	2.881	
MAN Commercial Vehicles	688	
Scania Vehicles and Services	170	
Other ¹	-4.441	-230
Automotive Division Reported Net Cash ²	7.220	

All figures shown are rounded, minor discrepancies may arise from addition of these amounts

¹ Consolidation and other non-brand companies including CARIAD ² Including allocation of consolidation adjustments between the Automotive and Financial Services divisions

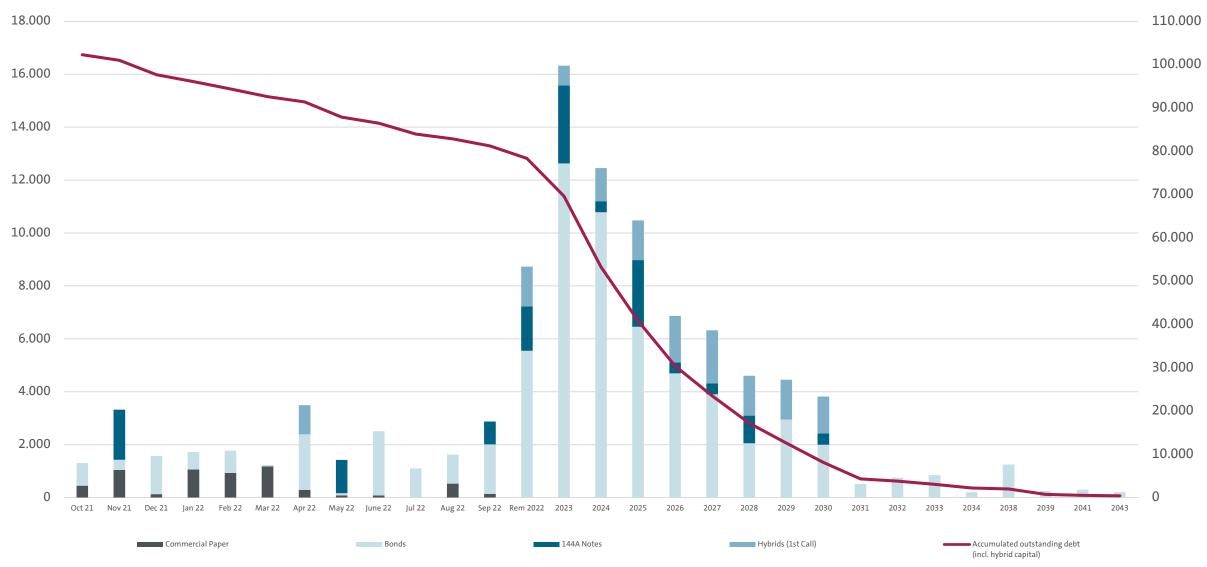


Volkswagen Group – Funding Programs & Outstandings September 30, 2021

Money and Capital Markets	In € billion	Borrowings	In € billion
Commercial Papers	11.3	Bank Borrowings	29.4
Bonds thereof: Hybrid Bonds	97.3 <i>14.3</i>	Direct Banking Deposits	25.6
ABS	42.0	Financial Leases	5.6
		Other	6.6



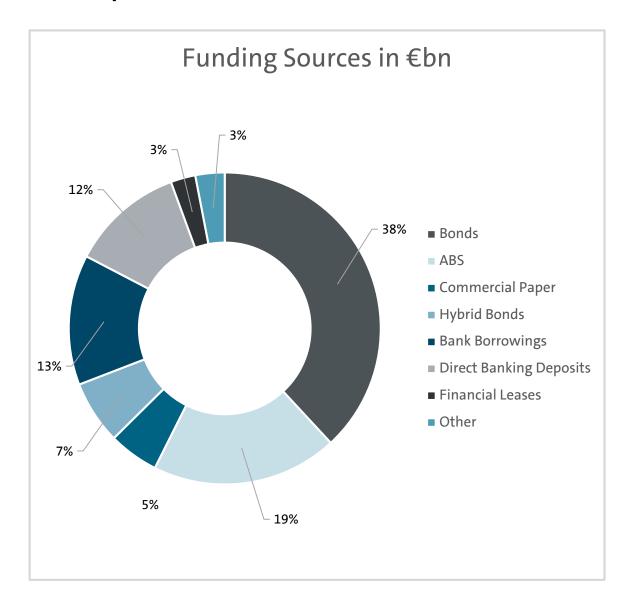
Volkswagen Group Funding Strategy – Bond Maturity Profile As of September 30, 2021 (in € million)

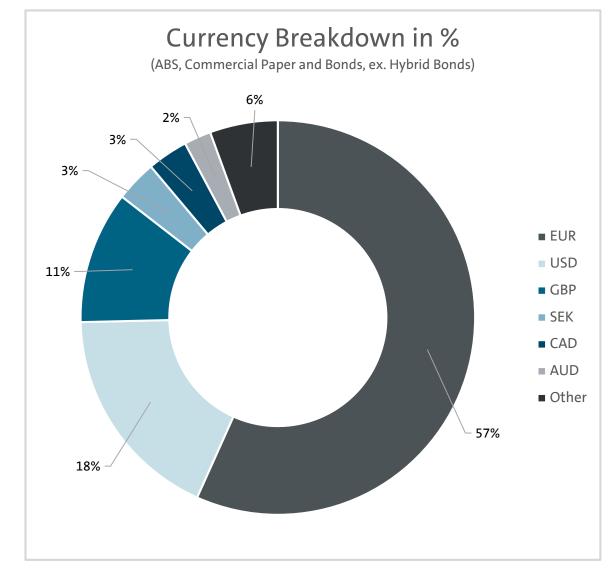


Source: Volkswagen Group



Volkswagen Group Funding Strategy – Overview As of September 30, 2021

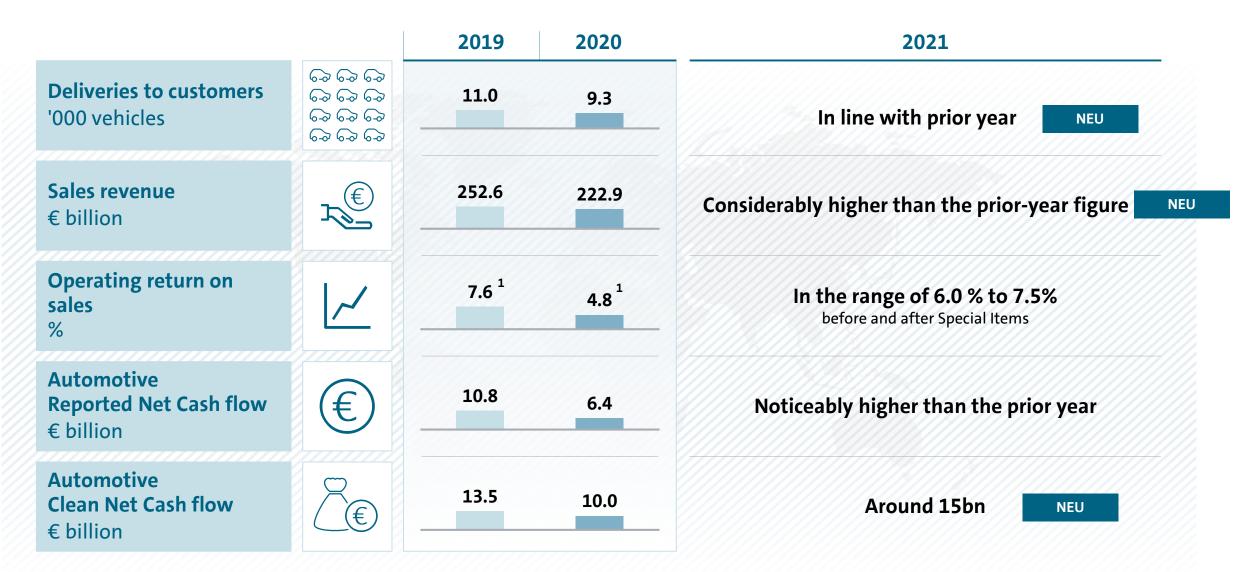






Volkswagen Group – Outlook for 2021

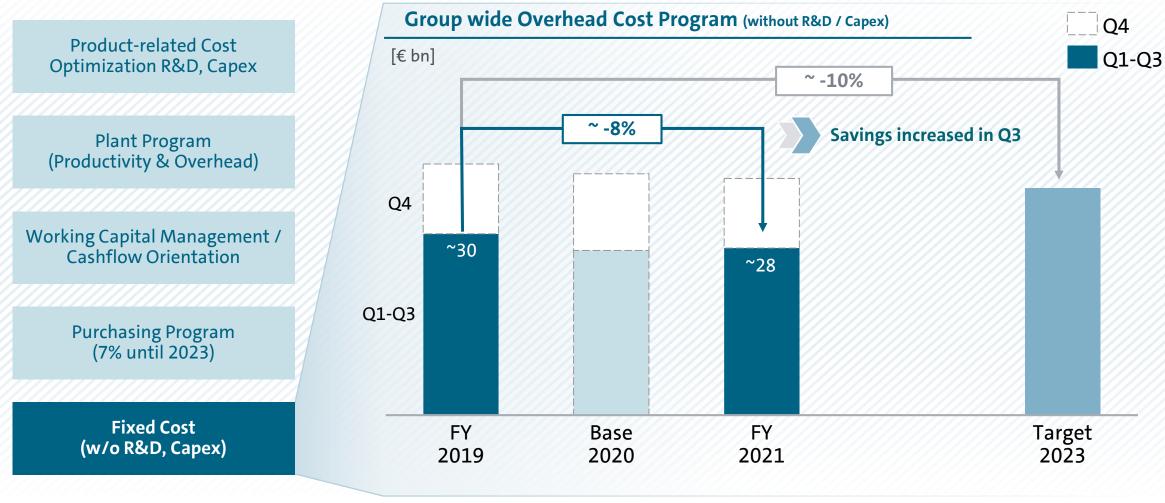




¹ Before Special Items

Financing the transformation: Fixed cost program ahead of schedule, further progress in Q3¹ YTD September



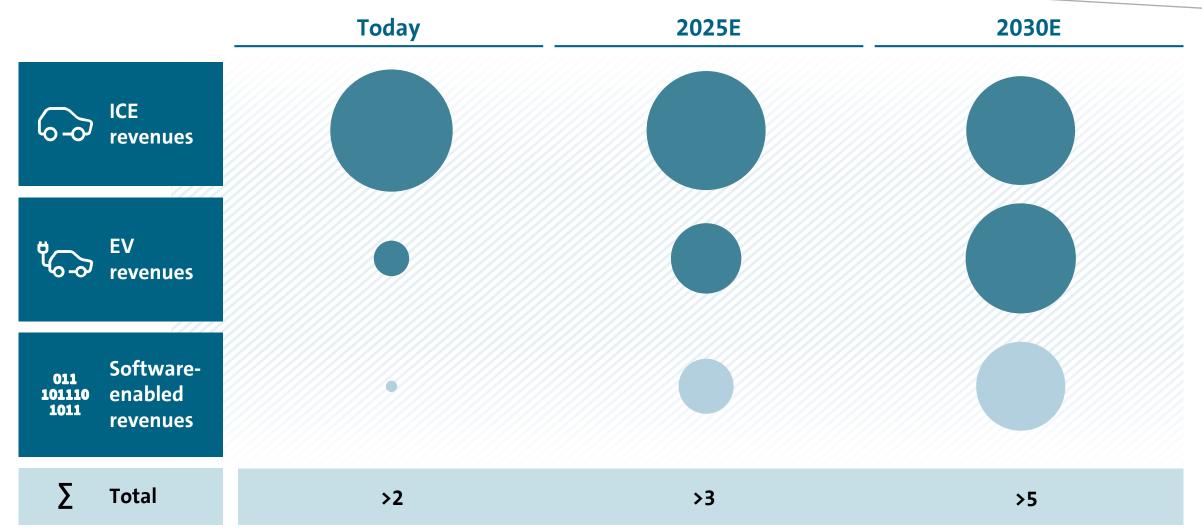


¹ All figures shown are rounded, minor discrepancies may arise from addition of these amounts

Automotive new car revenue pools are expected to shift fundamentally due to new technologies



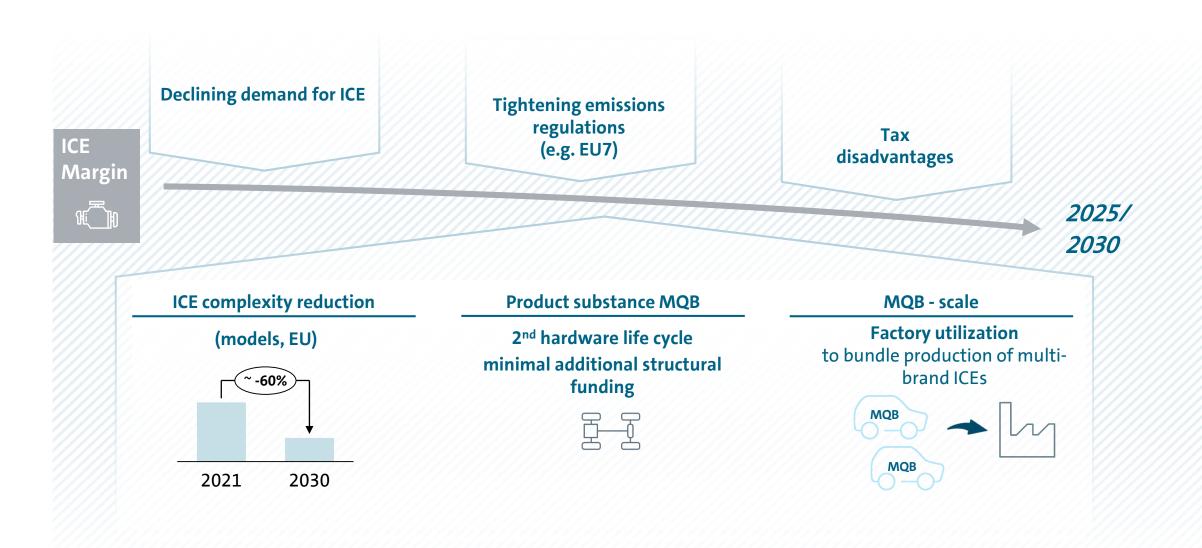
Schematic overview



Values in € trillion

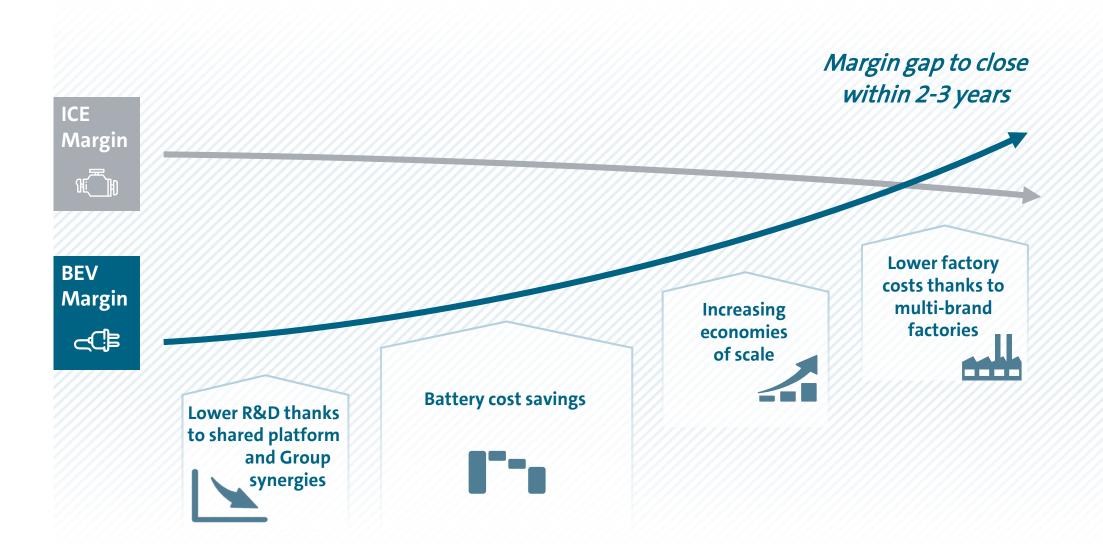
Volkswagen Groups' ambition – keeping the relative scale with MQB





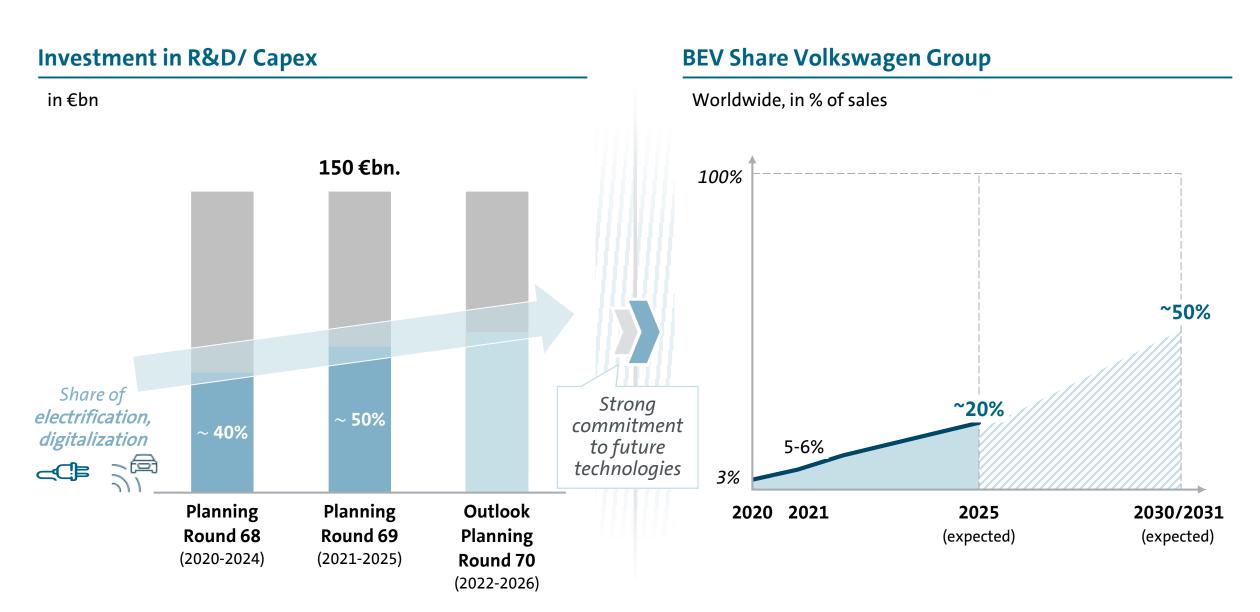


Ambition: Achieving margin parity between BEV and ICE within 2-3 years









Capturing Groupwide Synergies - especially in Capex well under way





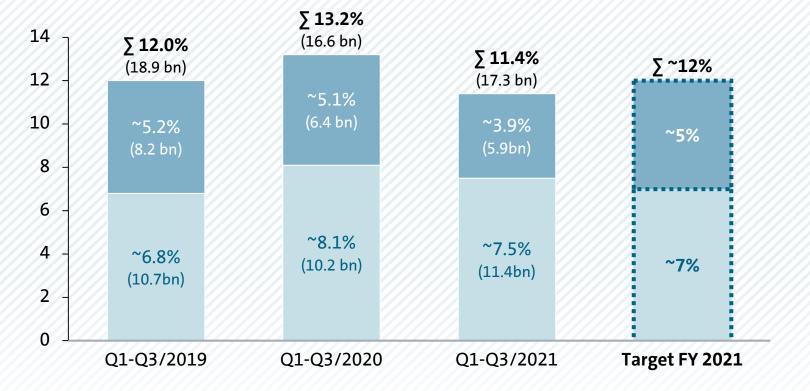
[€ bn]

Increased Capex efficiency



R&D / Capex – Absolute and Ratio (Automotive Division)





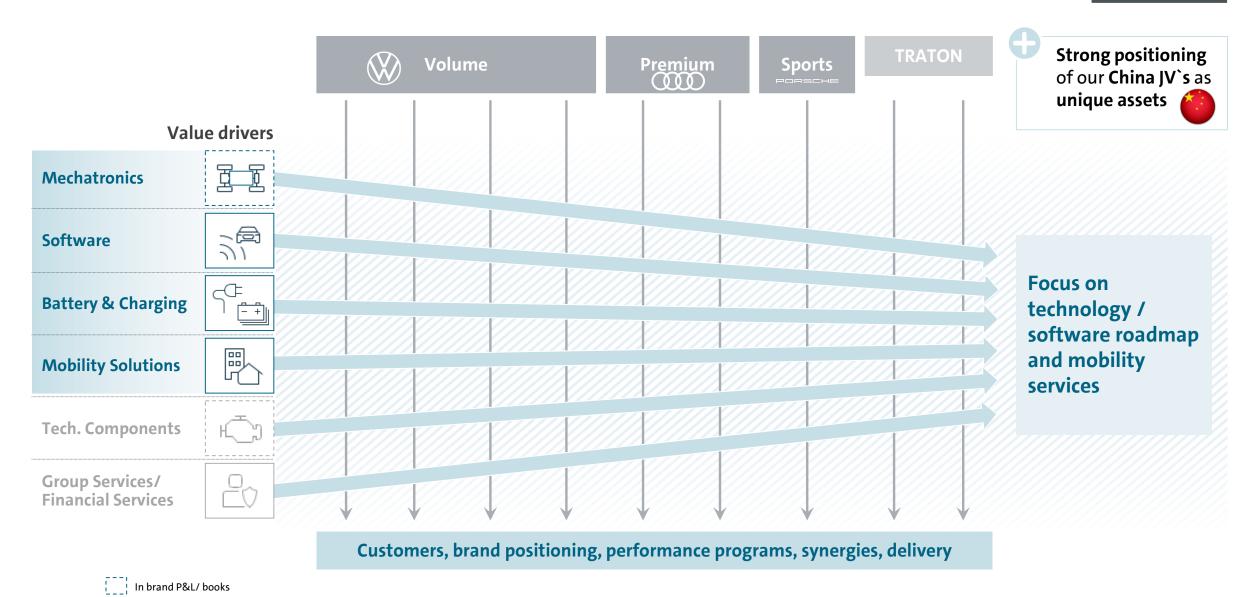
¹ Automotive Division

^{*)} Navistar fully compensated

Value drivers I: Step-by-step we will steer our individual brand performance with focus along value drivers



SCHEMATIC

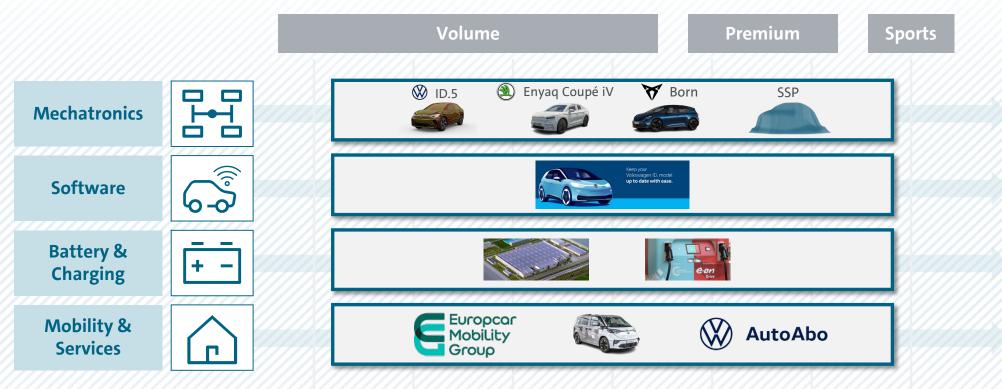


NEW AUTO - Volkswagen Group Strategy



Group lays foundation to tap into future profit pools





ID.5 – The car is a camouflaged near-production concept; Enyaq Coupe iV - The car is a camouflaged near-production concept; Born – power consumption in kWh/100 km (combined): 14.6 (NEDC), CO2-emissions in g/km: 0 (combined); efficiency class: A+++ ID. BUZZ AD – The car is not for sale yet

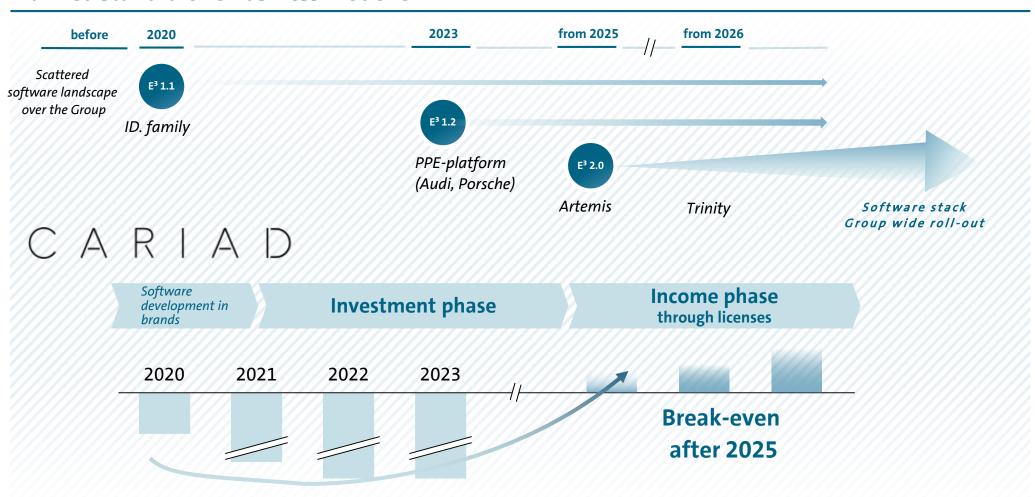




CARIAD business model: Software is the key differentiator for the future, scale is key

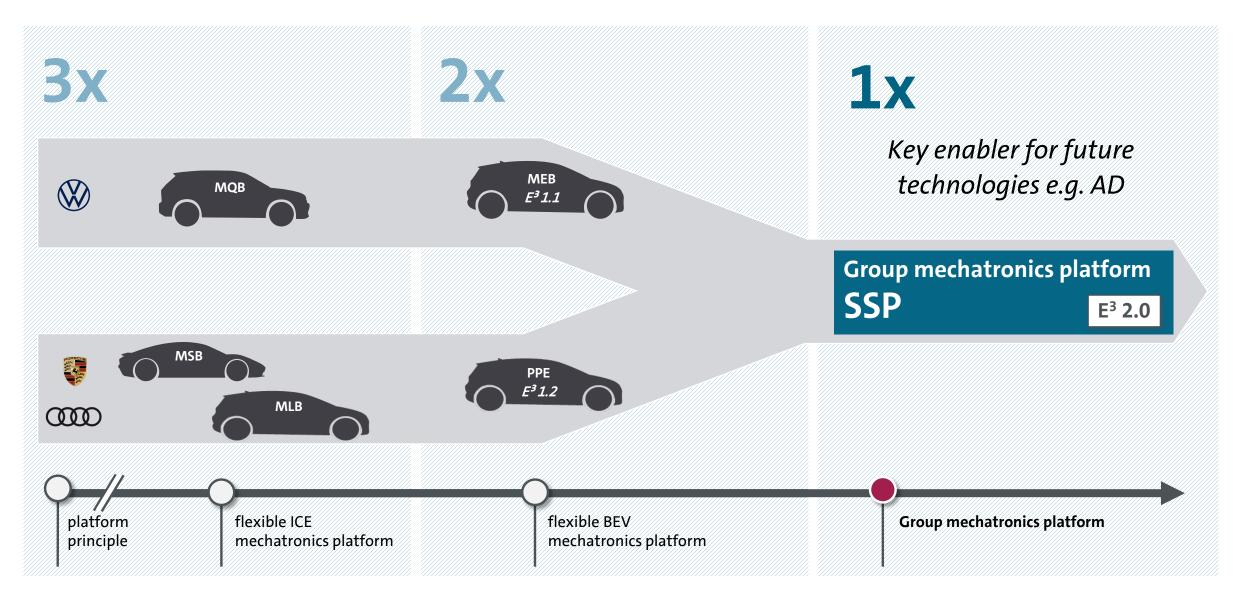
Example Software

Planned stand-alone Business model CARIAD





Variants are reducing complexity along the converging path towards a Group mechatronics platform – SSP (Scalable Systems Platform)

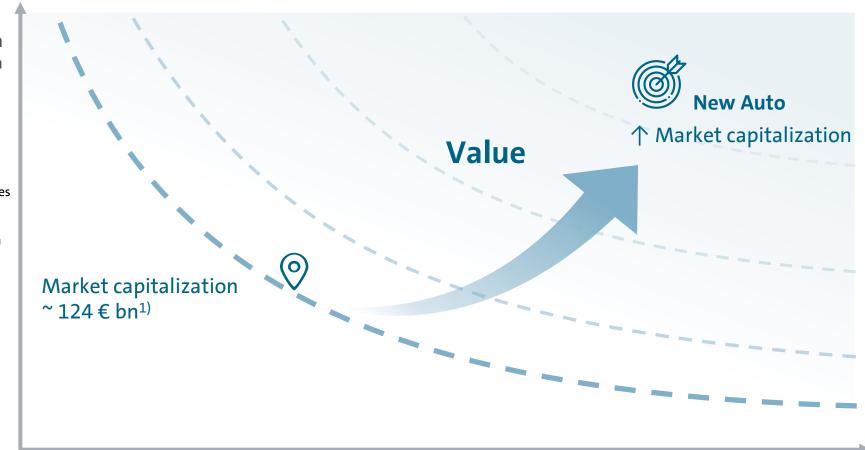


Levers for value creation: Execution of transformation



Performance KPI driven short/mid-term

- Strong brands in regions
- Margin management
 - Cost reduction
 - Economies of scale
 - Investment efficiencies/ synergies
 - Complexity reduction
 - Pricing power
- Cash generation
 - Working capital management



- Strong technological platforms
- New business models
- New profit pools


Transformation to Mobility Tech Company

longer term





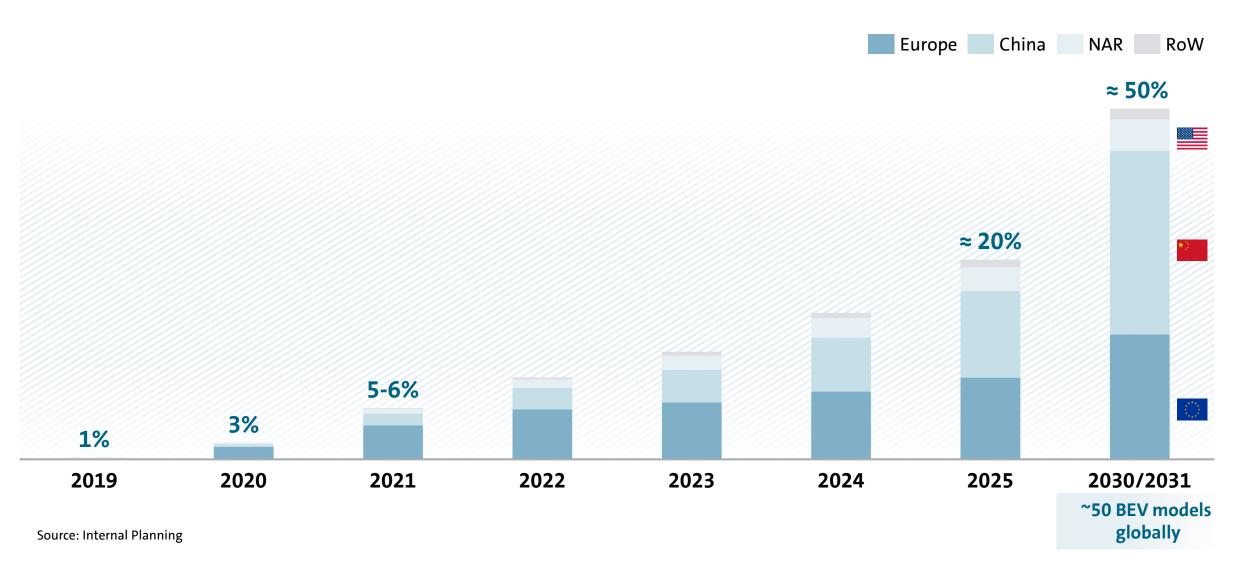






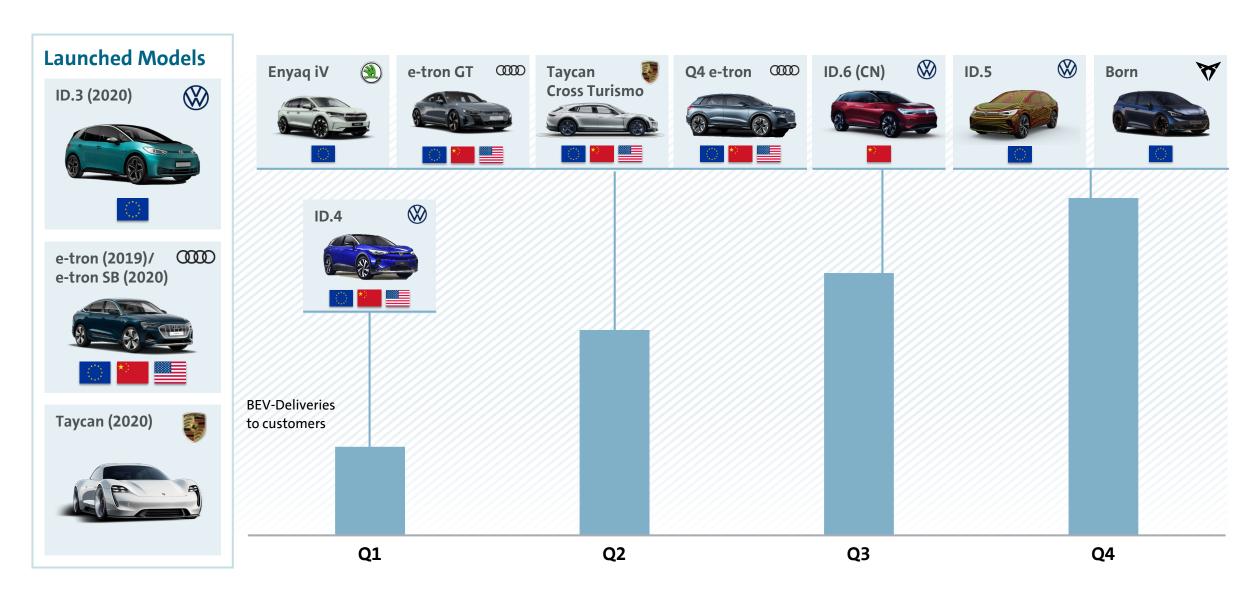
Significant increase in BEV deliveries will support our CO₂ compliance. Green Deal to increase BEV-volume in Europe even further beyond 2025.





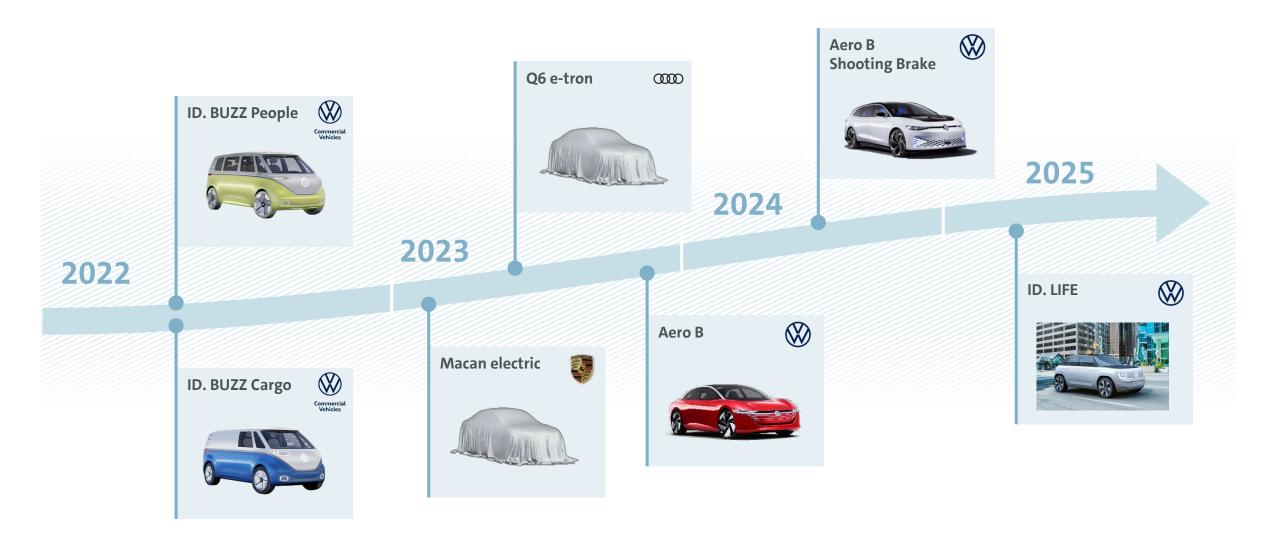
2021 BEV Deliveries to Customers Plan: ID.4, Enyaq iV and Q4 e-tron launches accelerate BEV sales







Forthcoming worldwide BEV model launches will drive transition to real BEV player.







USA

Chattanooga from 2022

Europe



VW ID.4

VW Trinity

Audi Q4 e.tron

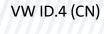
Cupra el Born



China







VW ID.4

VW ID. BUZZ

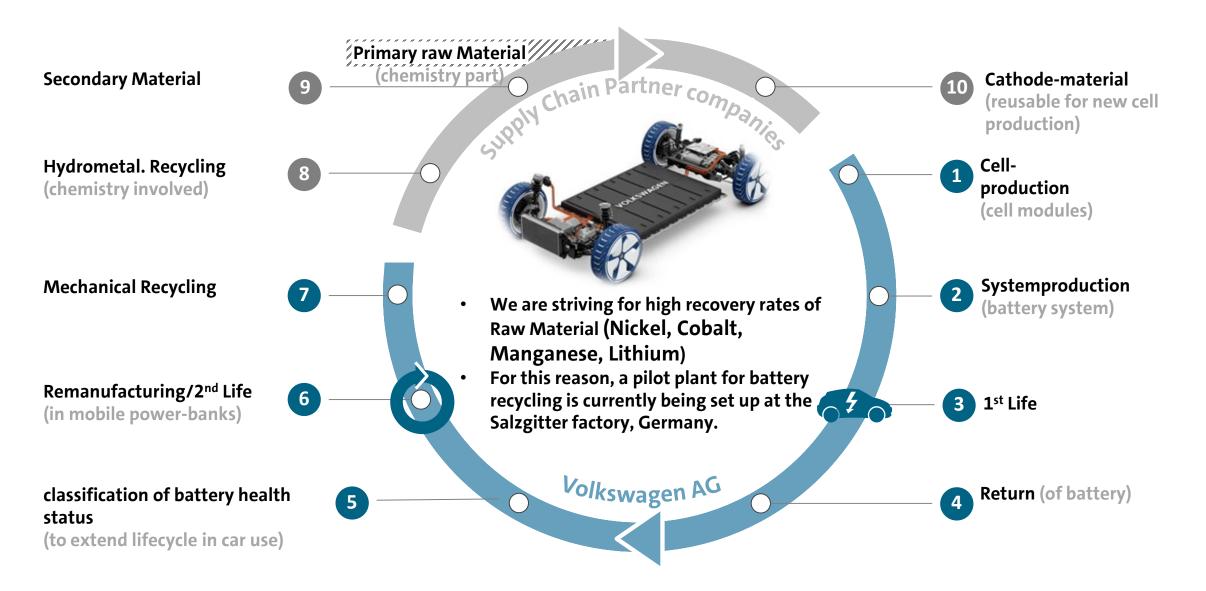
VW ID.3

Skoda Enyaq

33 11/17/2021

VOLKSWAGEN AKTIENGESELLSCHAFT


Principle of Closed Loop Battery Materials





Volkswagen and Ford: Alliance delivers significant strategic and economic benefits

Collaboration Projects







- Production of up to 8m units of the three commercial vehicles starting around 2022
- Through the cooperation, existing facilities will be much better utilized; e.g. City Van to be build in Poznan (VW plant)

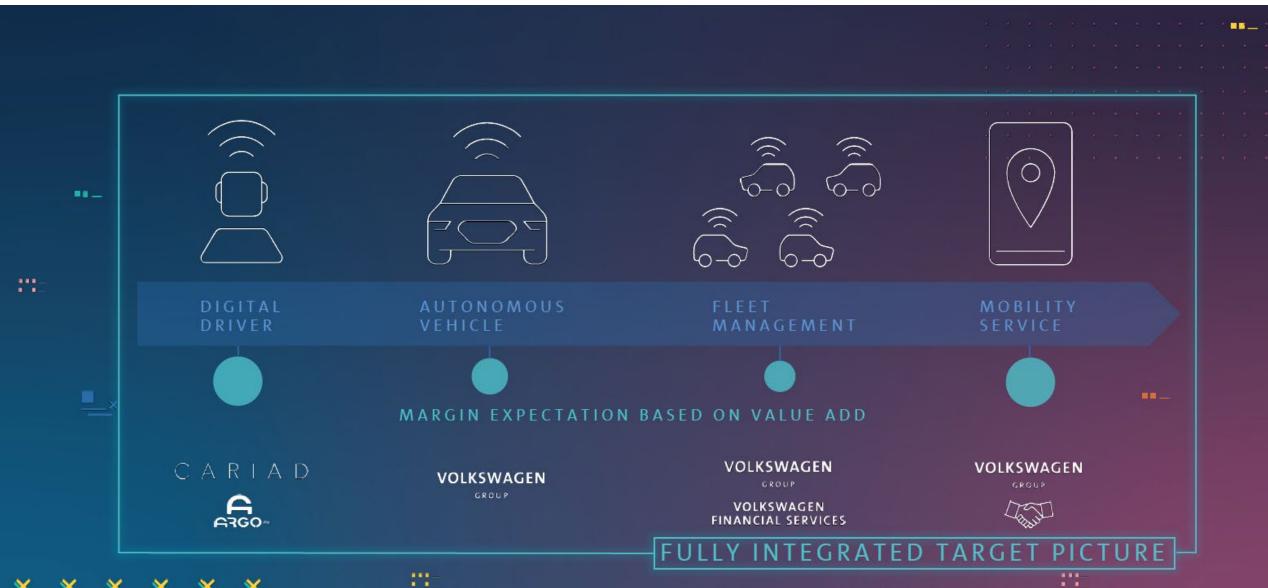
- 600k MEB platforms and associated components (battery systems) delivered by VW
- \$10-20bn deal value

 Collaboration with Argo AI aims for industry leading Self-Driving System platform



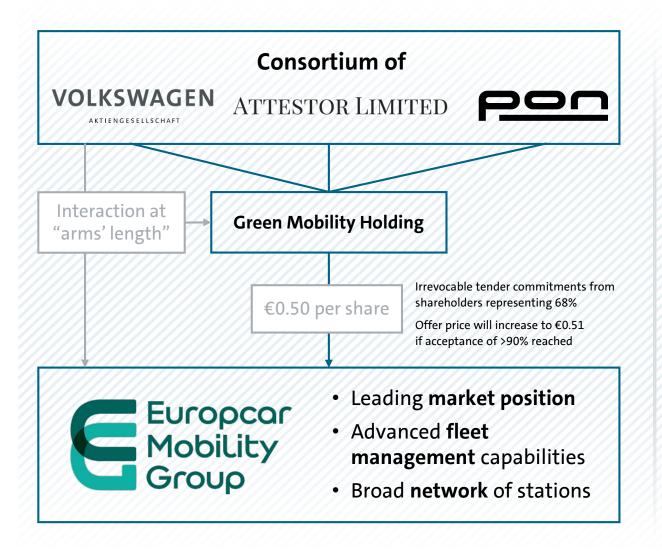


Volkswagen Group will shape mobility offerings along the entire value chain – independently or jointly with strategic partners





Europear deal provides compelling opportunity to create a leading mobility platform



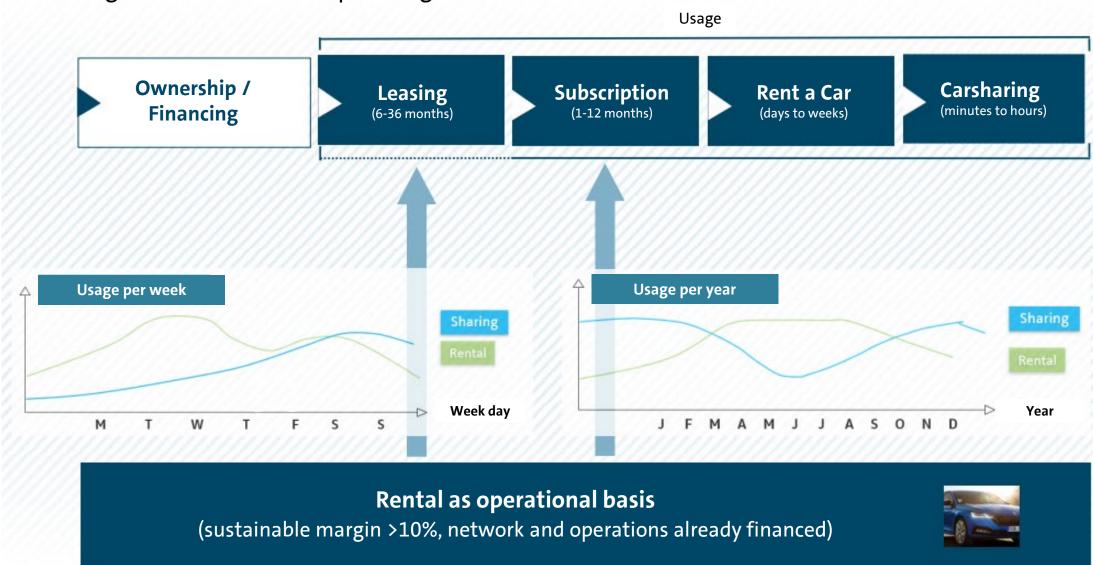
Accelerated delivery of mobility services targets

- Customers increasingly demand new and innovative on-demand mobility solutions, such as subscription and sharing models
- Building a leading mobility platform is a key priority of NEW AUTO strategy through 2030
- Leveraging the strong transformation
 capabilities of Attestor as well as the
 international mobility services and customer
 experience of Pon
- Develop and transform Europear's business and selectively add further services from Volkswagen Group brands



VW Group Strategy

Continuing trend from ownership to usage of services



Source: BCG "Mobility and Subscription", Feb 2021



AKTIENGESELLSCHAFT

VOLKSWAGEN

ISJAIR).

10.GNACE

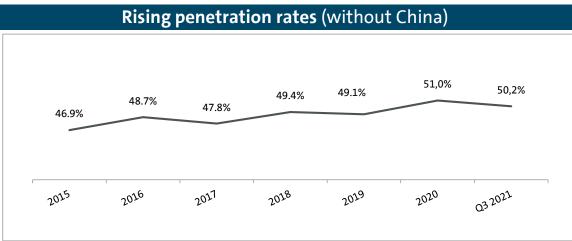
MOUSWATE

ATEN.

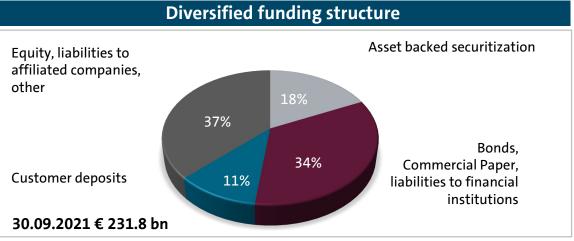
Volkswagen Financial Services 1): global, well diversified and successful











¹⁾ Excl. activities of Scania and Porsche Holding Salzburg; incl. Financial Services of Porsche AG and MAN Financial Services.







- Focus on efficient local production and logistics
 - > 90% of US sales produced in North America
 - Lower material costs and one-offs due to less complexity

Deliveries to US customers, '000 units / Market share in %

- First local production on MEB platform from 2022

Product portfolio based on market demand

- Significant reduction in incentive spend
- Improved model mix to higher profitability SUVs that fit the market
- Fix costs improvements

500 250 2013 2014 2015 2016 2017 2018 2019 2020 ytd Aug 2021 2012 2.2 2.0 1.8 2.0 2.1 2.1 2.2 2.5 2.6 3.0





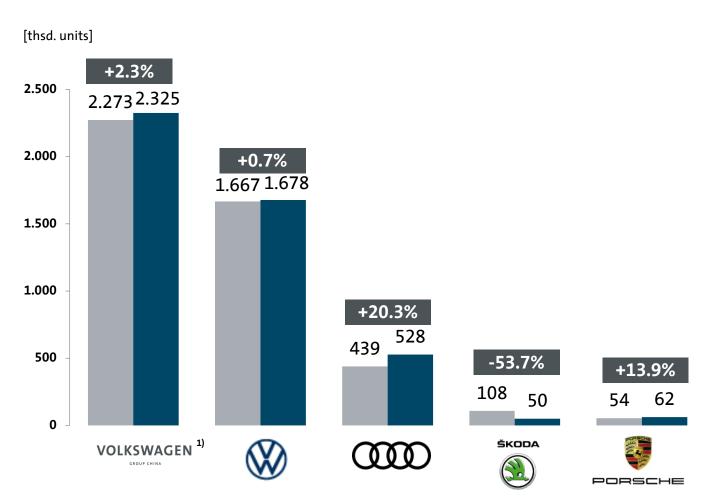


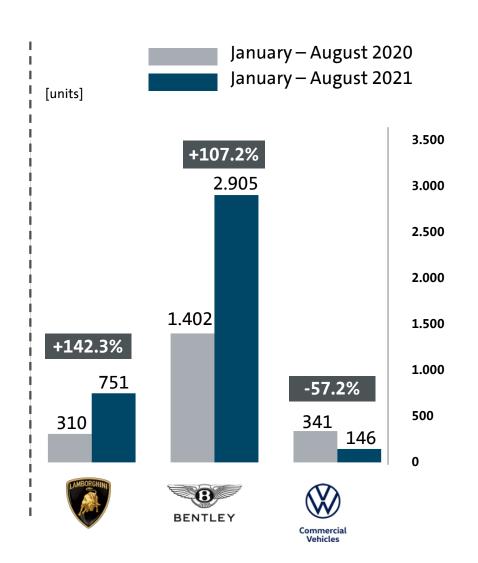


Volkswagen Group China performance

(January to August 2020 vs. 2021)







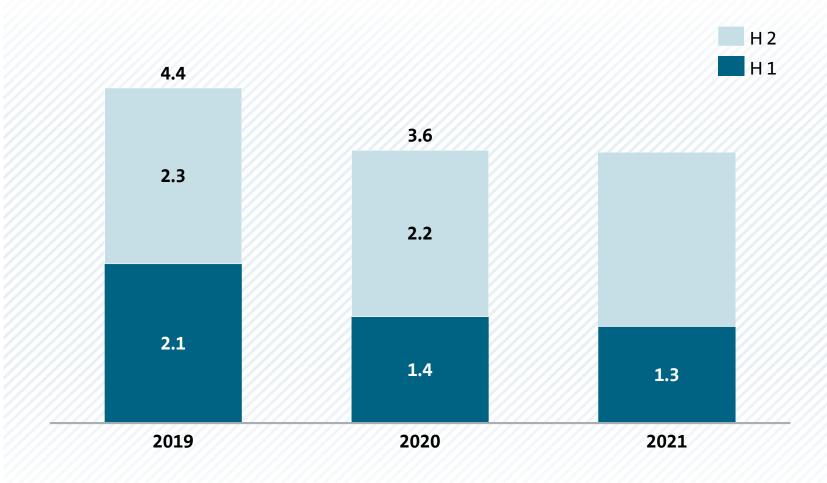
¹Incl. Hong Kong, excl. Ducati. Group numbers incl. Volkswagen Commercial Vehicles, Scania and MAN.











Drivers

- Continued strong premium performance, especially FAW-VW
- Q2 2021 stronger affected by chip shortage
- Competition in lower volume segment negatively impacted brand Volkswagen and ŠKODA
- Upfront-Investment SAIC Audi
- Catch up program SVW initiated







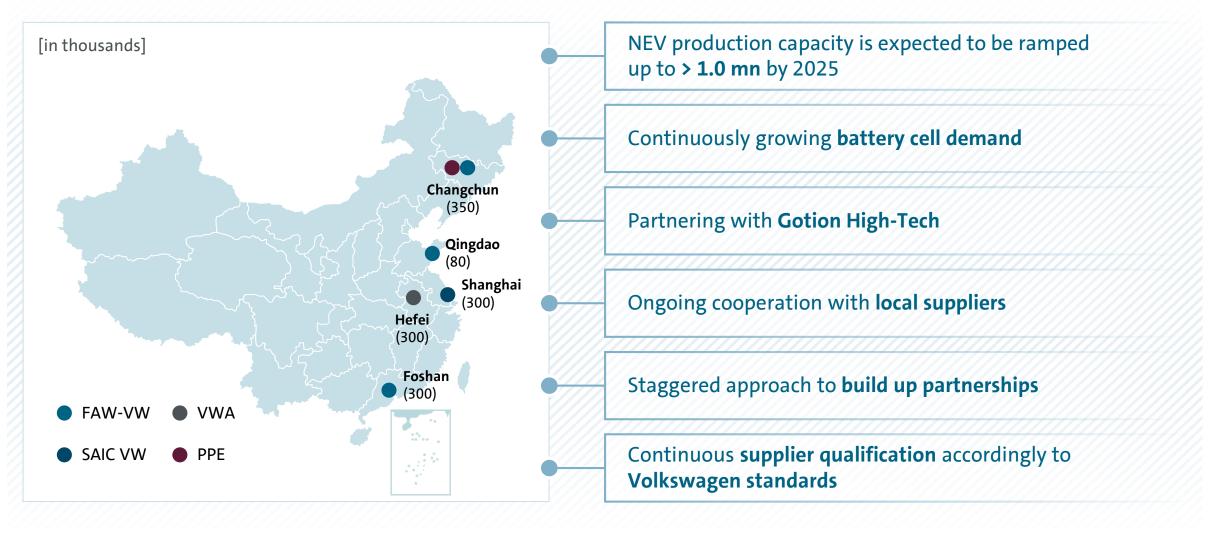
		2021	2025 (est.)	2030 (est.)
Total CN market		21.7 mn	25+ mn	30+ mn
CN NEV market share		>10%	>20%	>40%
W China NEV models		15+	20+	20+
Details by brands		13	13	13
	Audi	3	5	5
	Other brands		2	2
	VOLKSWAGEN GROUP CHINA	16	20	20

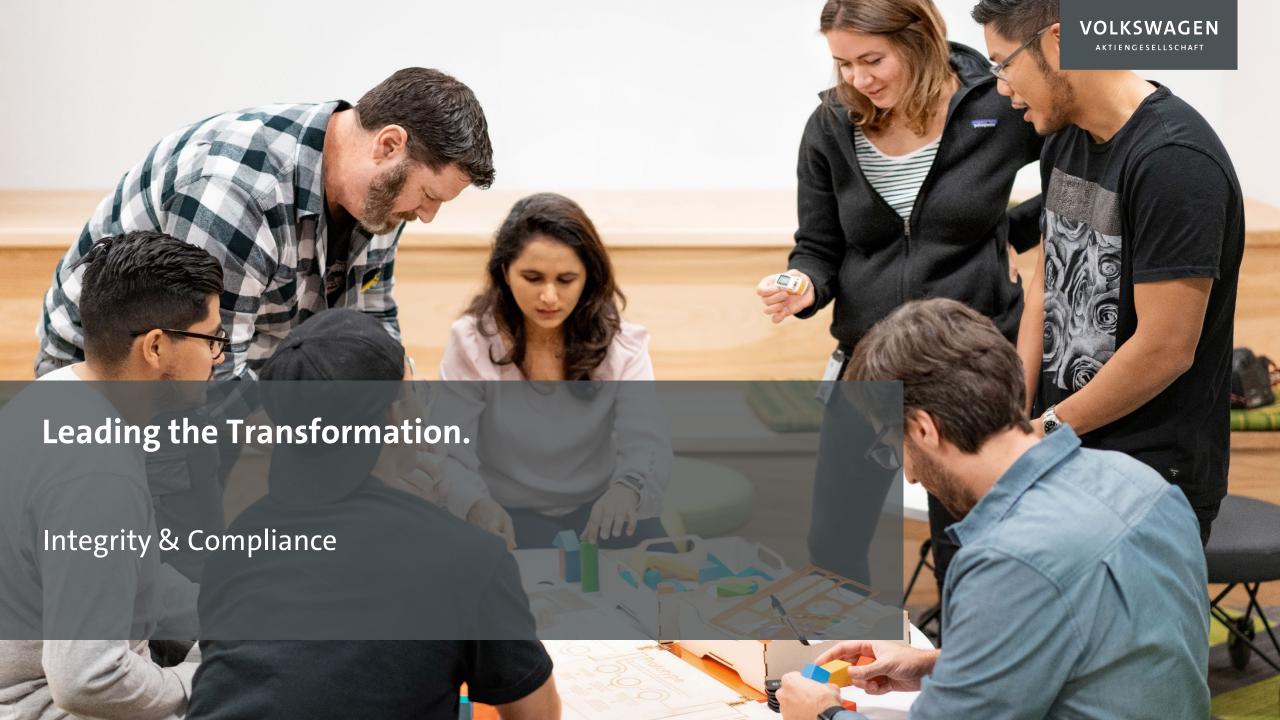






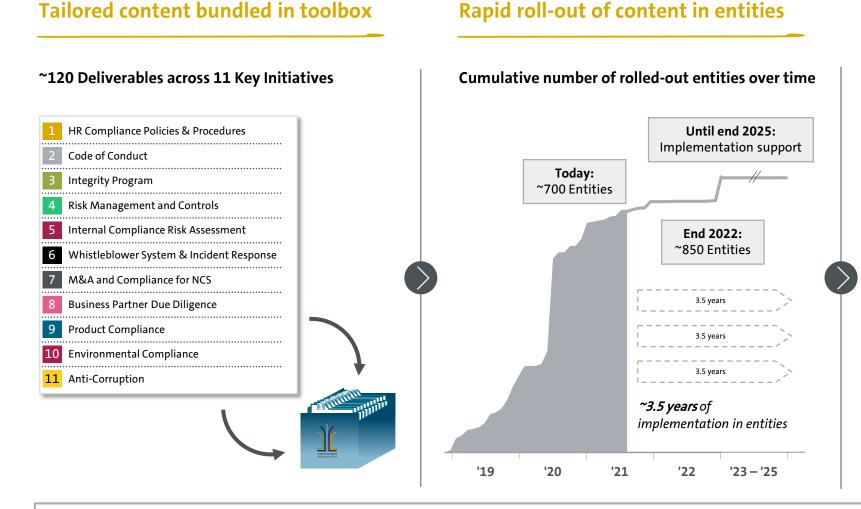








Together4Integrity is Volkswagen's holistic Integrity and Compliance program



Effectiveness Assurance

Worldwide testing to ensure sustainable implementation

Monitor Testing as benchmark and standard for methodology & quality

Finalization of remaining **Monitor Testings in High Priority Entities**

Additional **risk-based testings** across Group Functions & Entities

Tracking with real-time data and targeted reporting



Investor Relations Team

We are pleased to answer your inquiries regarding Volkswagen shares and other capital market related questions.



Helen Beckermann (Wolfsburg Office)
Head of Group Investor Relations
E-Mail: Helen.Beckermann@volkswagen.de
Telephone: +49 5361 9 49015



Andreas Buchta (Wolfsburg Office)
Investor Relations Manager
Equity & Key Contact North America
E-Mail: Andreas.Buchta@volkswagen.de
Telephone: + 49 5361 9 40765



Alexander Hunger (Wolfsburg Office)
Investor Relations Manager
Equity & ESG
E-Mail: Alexander.Hunger@volkswagen.de
Telephone: +49 5361 9 47420



Ulrich Hauswaldt (Wolfsburg Office)
Investor Relations Manager
Equity, Debt & ESG
E-Mail: Ulrich.Hauswaldt@volkswagen.de
Telephone: +49 5361 9 42224



Andreas Kowalczyk (Wolfsburg Office)
Investor Relations Manager
Equity
E-Mail: Andreas.Kowalczyk@volkswagen.de
Telephone: +49 5361 9 23183



Monika Kowalski (Wolfsburg Office)
Investor Relations Manager
Equity
E-Mail: Monika.Kowalski@volkswagen.de
Telephone: +49 5361 9 31106



Björn-Michael Piesch (Wolfsburg Office)
Investor Relations Manager
Equity & Key Contact VW Brand
E-Mail: Bjoern-Michael.Piesch@volkswagen.de
Telephone: +49 5361 9 196310

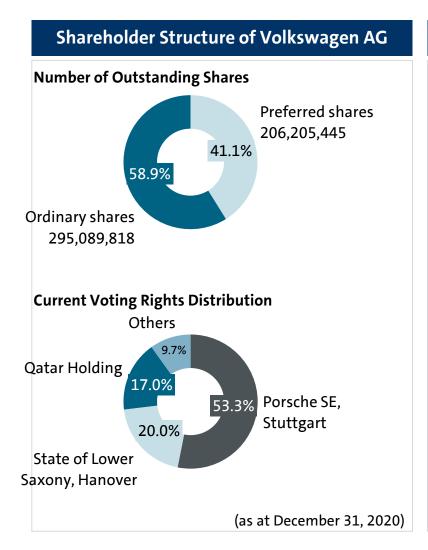


Lai Wang (Beijing Office)
Investor Relations Manager
Equity & Key Contact China/Asia-Pacific
E-Mail: Lai.Wang@Volkswagen.com.cn
Telephone: +86 151 0151 0625



The Shareholder Structure, Supervisory and Management Board





Chairman Hans Dieter Pötsch Members Dr. Hussain Ali Al Abdulla Dr. Hessa Sultan Al Jaber Dr. Bernd Althusmann Daniela Cavallo Mathías Carnero Dr. Hans-Peter Fischer Marianne Heiß Jörg Hofmann Dr. Louise Kiesling Peter Mosch Bertina Murkovic Dr. jur. Hans Michel Piëch Dr. jur. Ferdinand Oliver Porsche Dr. rer. comm. Wolfgang Porsche Conny Schönhardt Stephan Weil Werner Weresch

Supervisory Board of Volkswagen AG

Board of Management of Volkswagen AG ¹⁾				
Chairman of the Board of Management of Volkswagen AG	Dr. Herbert Diess			
Brand Group 'Sport & Luxury'	Dr. Oliver Blume			
Brand Group 'Premium'	Markus Duesmann			
Functional Responsibility 'Human Resources' and Brand Group 'Truck & Bus'	Gunnar Kilian			
Functional Responsibility 'Integrity & Legal Affairs'	Hiltrud D. Werner			
Functional Responsibility 'Finance & IT'	Dr. Arno Antlitz			
Functional Responsibility 'Procurement'	Murat Aksel			
Functional Responsibility	Thomas Schmall-von			

Westerhold

'Components'

¹⁾ Each Board Member is responsible for one or more functions within the Volkswagen Group. The work of the Board of Management of Volkswagen AG is supported by the boards of the brands and regions as well as by the other group business units and holdings.





Disclaimer

The following presentations as well as remarks/comments and explanations in this context contain forward-looking statements on the business development of the Volkswagen Group. These statements are based on assumptions relating to the development of the economic, political and legal environment in individual countries, economic regions and markets, and in particular for the automotive industry, which we have made on the basis of the information available to us and which we consider to be realistic at the time of going to press. The estimates given entail a degree of risk, and actual developments may differ from those forecast. Any changes in significant parameters relating to our key sales markets, or any significant shifts in exchange rates or commodities relevant to the Volkswagen Group or deviations in the actual effects of the Covid-19 pandemic from the scenario presented will have a corresponding effect on the development of our business. In addition, there may be departures from our expected business development if the assessments of the factors influencing value enhancement and of risks and opportunities presented develop in a way other than we are currently expecting, or if additional risks and opportunities or other factors emerge that affect the development of our business.

We do not update forward-looking statements retrospectively. Such statements are valid on the date of publication and can be superseded. This information does not constitute an offer to exchange or sell or an offer to exchange or buy any securities.

Under the brand "Volkswagen Financial Services – the key to mobility" the subsidiaries of Volkswagen Financial Services AG as well as its sister company Volkswagen Bank GmbH render various services under the joint brand "Volkswagen Financial Services". Such services are banking services (through Volkswagen Bank GmbH), leasing services (through Volkswagen Leasing GmbH), insurance services (through Volkswagen Versicherung AG, Volkswagen Autoversicherung AG) as well as mobility services (inter alia through Volkswagen Leasing GmbH). In addition, insurance products of other providers are offered.

Agenda

Overview Volkswagen Financial Services

2 Risk Management

3 Funding

4 Strategy and Initiatives



Volkswagen Group – Management Model

VOLKSWAGEN

AKTIENGESELLSCHAFT

Management Holding

Financial Holding

Passenger Cars


Financial Services

Truck and Bus


Power Engineering













Porsche Holding Financial Services

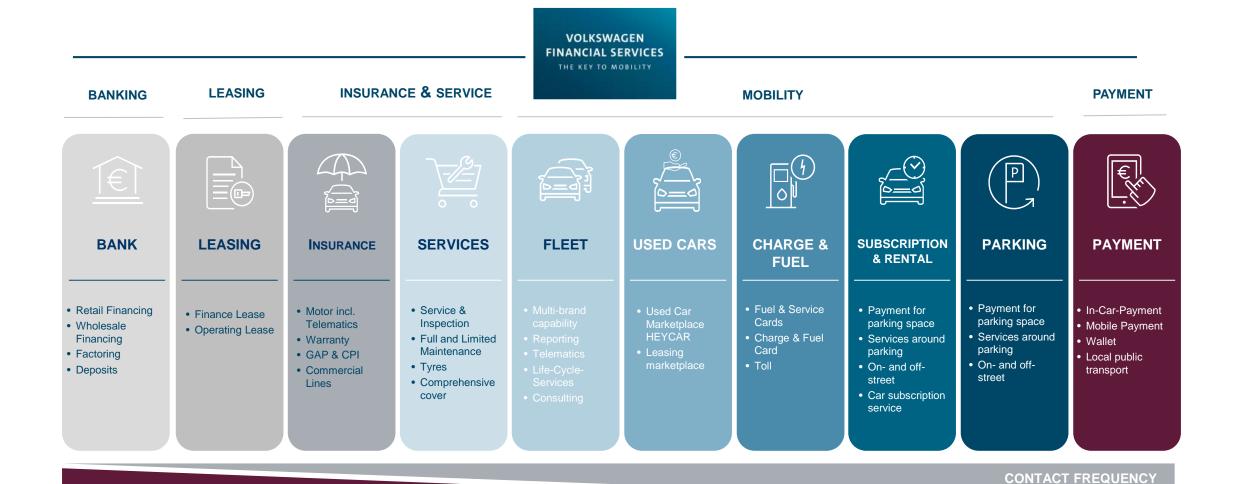


Caminhões





We offer the whole range of services under one roof*



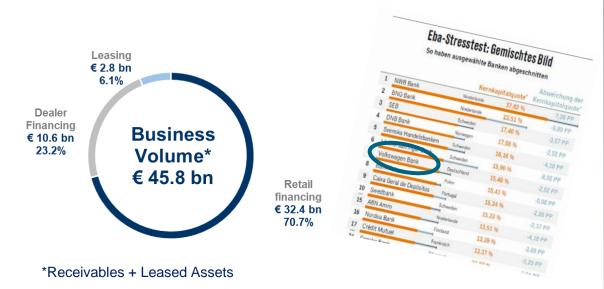
PROFITABILITY

^{*} Displayed portfolio depends on the market; products offered or mediated by different operative subsidiaries.

At a glance as of 30.06.2021

Volkswagen Bank GmbH

Total assets	€65.3 billion	
Equity	€10.7 billion	
Customer deposits	€26.6 billion	
Operating profit	€430 million	
Employees	1,908	
Contracts (units)	3.6 million	



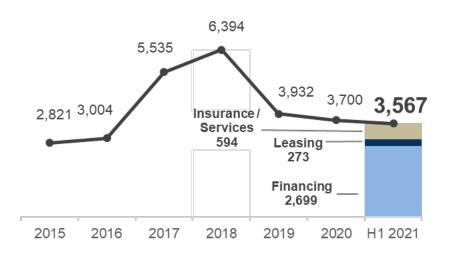
Volkswagen Financial Services AG

Total assets	€124.5 billion
Equity	€14.4 billion
Customer deposits	€14.2 million
Operating profit	€972 million
Employees	10,947
Contracts (units)	15.8 million

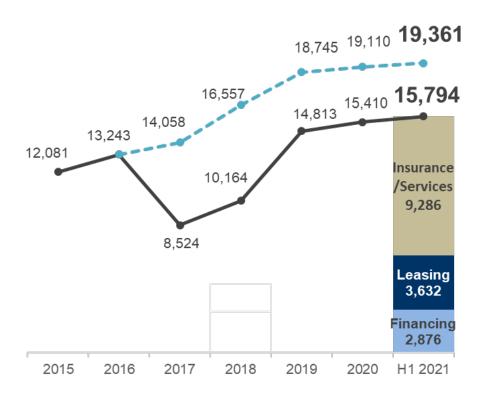


Contract portfolio

Volkswagen Bank GmbH in '000 units



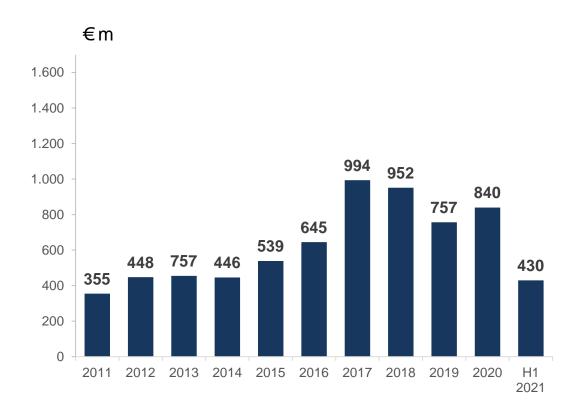
Volkswagen Financial Services AG* in '000 units



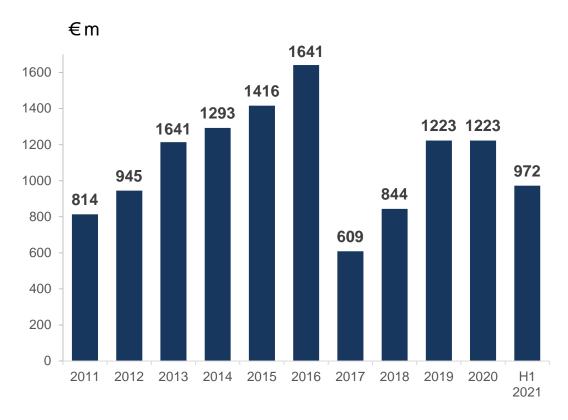
^{*} Figures of Volkswagen Bank GmbH consolidated within Volkswagen Financial Services AG until 2016

Operating income

Volkswagen Bank GmbH



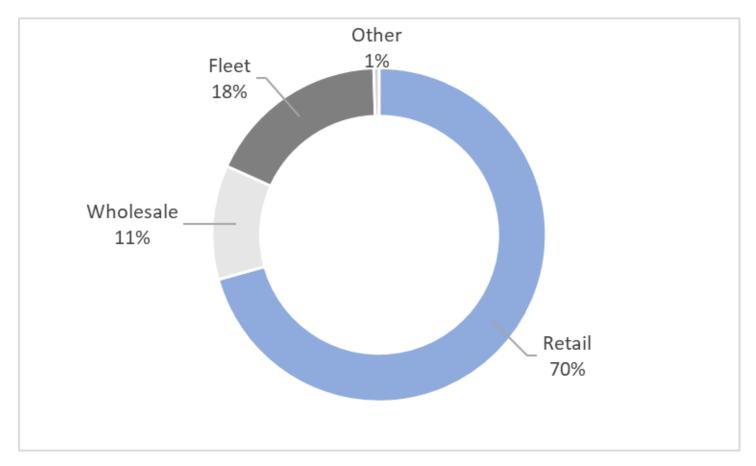
Volkswagen Financial Services AG*



^{*} Figures of Volkswagen Bank GmbH consolidated within Volkswagen Financial Services AG until 2016



Portfolio structure Volkswagen Financial Services



<u>Credit Risk</u> is the predominant risk type whereof the major share is originated from well diversified retail business with a low risk profile.

Other substantial risk types:

- Residual Value Risk
- Earnings Risk
- Operational Risk
- Marketprice Risk
- Shareholder Risk

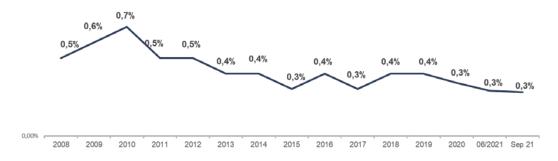
Credit risk management at Volkswagen Financial Services

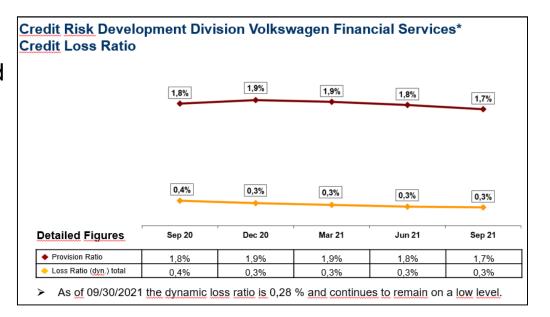
- During the Covid-19 pandemic Volkswagen Financial Services has so far no material defaults on the credit risk side.
- In history and until today our credit losses (dynamic loss ratio = drawings on provisions including direct write-offs relative to the average volume of receivables) have been on a very low level (0.28% as of 30.09.2021).
- The in the beginning of the year technical increased default ratio by implementation of new CRR default definition in VWL GmbH (major effect in Fleet portfolio) and VW Bank GmbH currently slightly improves again.

Forecast:

 We expect the risk situation to remain stable. We continue to monitor the risk development closely and will react appropriately if needed.

Credit loss ratio historically on a very low level





Residual value risk management at Volkswagen Financial Services

- The current positive trend in the development of used car prices is related to an
 increased demand in the used car market, driven by the current shortage of new
 car deliveries due to the chip shortage and the trend to a second vehicle by
 private customers. Due to these effects we assume this trend to be a short term
 effect only.
- Priority of Volkswagen Financial Services is to support the sales of the Volkswagen group brands and to keep the residual values stable by offering attractive financial service products e.g. the used car platform Heycar.
- We are monitoring the development of residual values very closely.
- Provisioning is done conservatively. All residual value risks completely covered by risk provisions and equity.



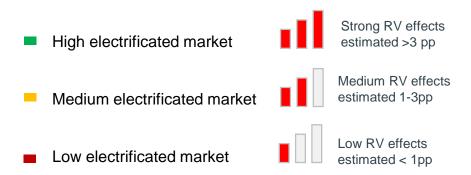
Volkswagen Financial Services Lifetime Concept | Stabilizing residual values and increasing customer loyalty

EV Lifetime Concept New car cycle Used car cycle Share of total volume Retail customer Fleet customer Online + Dealer (online possible) Dealer **New Car Used Car Products** Leasing Leasing **Auto Credit**

Residual value & future sales channels for used combustion vehicles

 Registration of new ICE* in mid-/northern Europe will decreasing significantly in the next years (e-support by governments, penalties on ICE, approx. Euro-7 etc.)


- Demand on used ICE in these markets will decrease.
 Residual values will get under pressure
- Used ICE will be sold in south- and east european countries







Volkswagen Financial Services organisational structure and guarantee scheme



VOLKSWAGEN

AKTIENGESELLSCHAFT

Rating: BBB+ (s) / A3 (s)¹
100% Shareholder
Control and Profit & Loss Transfer Agreement

Volkswagen Financial Services AG

Rating: BBB+ (s) / A3 (s)¹

Guarantee

Volkswagen Financial Services Australia

Volkswagen Financial Services Japan

Volkswagen Financial Services N.V.

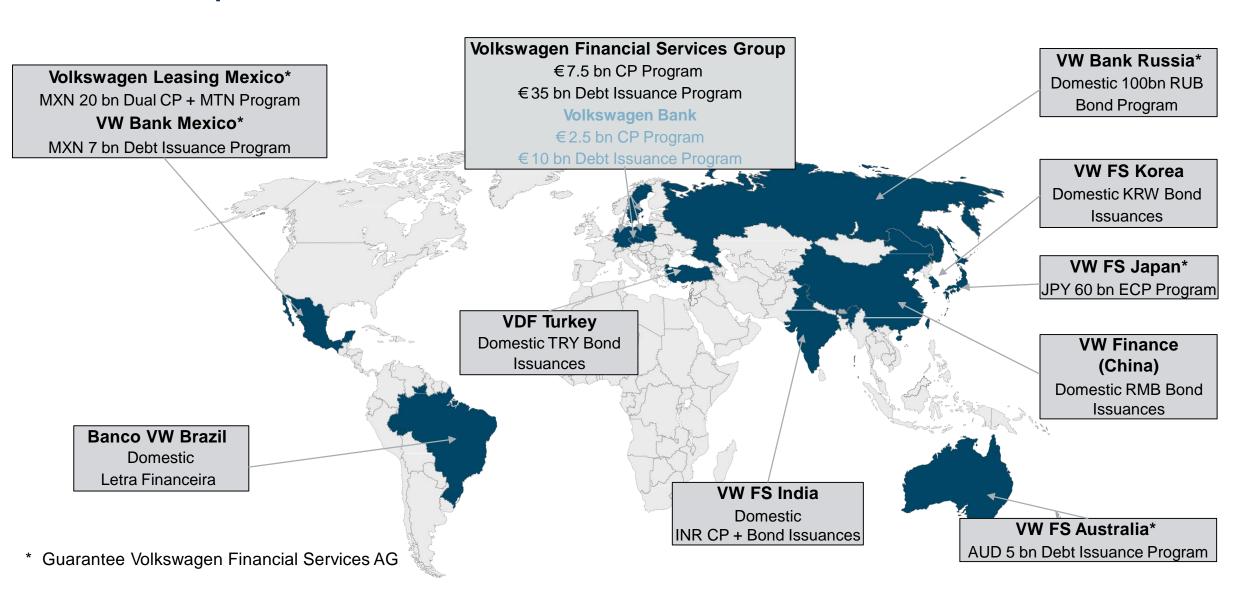
Volkswagen Leasing GmbH

Volkswagen Bank GmbH

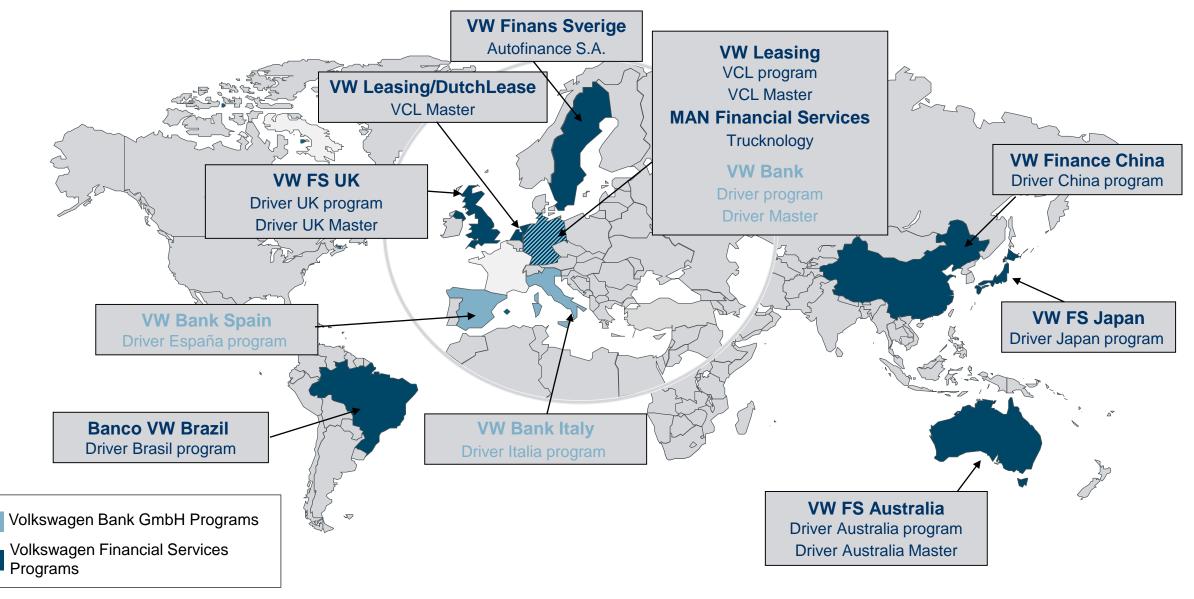
Rating: BBB+ (s) / A1 (s)¹

¹⁾Credit Ratings from Standard&Poors / Moody's as per 25 June 2021; (n) Outlook negative, (s) Outlook stable, (RfD) Under Review for Downgrade

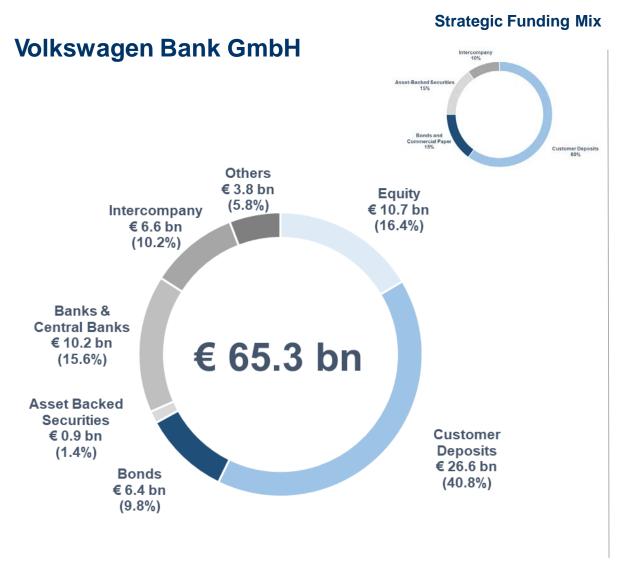
Worldwide capital market activities



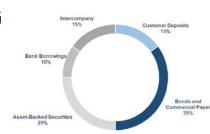
Worldwide ABS activities



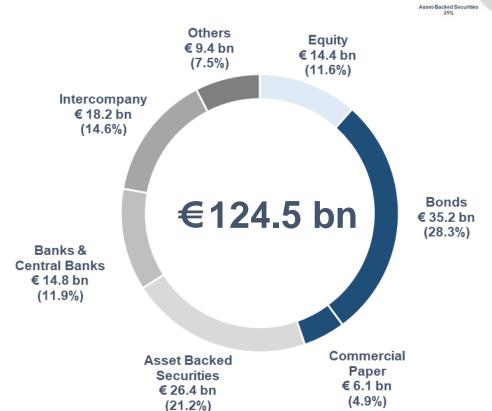
Strategic funding allocation as of 30.06.2021



Volkswagen Financial Services AG



Strategic Funding Mix





Vision and targets of Route2025



All of Volkswagen Financial Services' initiatives help to create a strong basis for further growth - » sustainable growth and efficient use of equity «

Volume **VW AG VW Bank VW FS GmbH** AG Sustainable growth and efficient use of equity





40%

Cost-Income-Ratio

Improving our existing business model

Touchpoints





Charging & Fueling



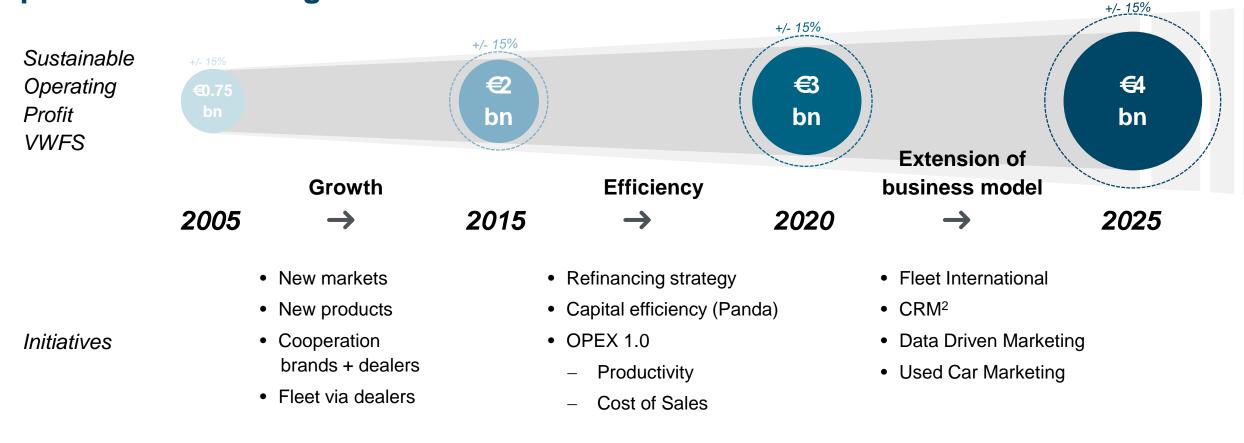
Creating digital touchpoints

Digitalization

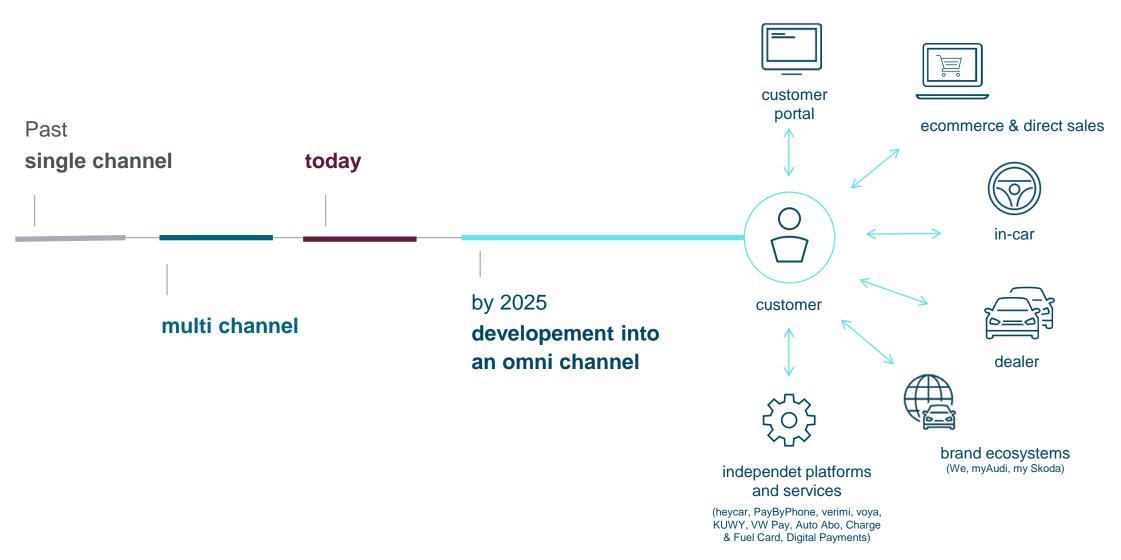


Online journeys & direct sales channels

The new business model strengthens the competitive position of VWFS, creates synergies and is the necessary prerequisite to reach the full potential of existing initiatives



Volkswagen Financial Services will develop a full-featured omni channel sales path by 2025




COVID-19 as catalyst for new business models

» VWFS has started from a strong basis «

DIGITAL& DIRECT

EXISTING BUSINESS MODEL



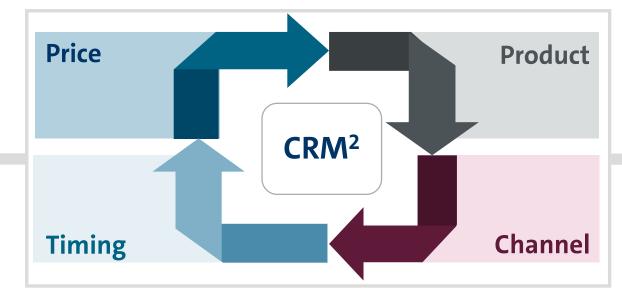
In the existing business model, VW FS has mainly indirect contact to customers, therefore we are adding a "Digital & Direct" channel



Digital & Direct has a clear aim: Optimize the customer & car lifetime value and identify the specific customer requirements






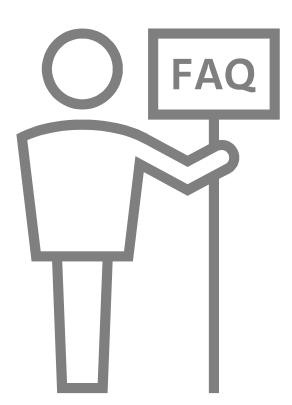






Questions?





Thank You.

Volkswagen Bank GmbH Gifhorner Str. 57 38112 Braunschweig Germany www.vwfsag.de/en



Roman Rosenberg
Group Treasury and Investor Relations
Volkswagen Financial Services

Tel.: +49 531 212 3807 roman.rosenberg@vwfs.com



Katja Hauer Investor Relations Volkswagen Financial Services

Tel.: +49 531 212 84608 katja.hauer@vwfs.com

VOLKSWAGEN FINANCIAL SERVICES

THE KEY TO MOBILITY

Vielen Dank!

Volkswagen Bank GmbH Treasury - Investor Relations Gifhorner Str. 57 38112 Braunschweig



BACKUP



Volkswagen Financial Services and corporate responsibility The four fields of action in our corporate responsibility strategy

PRODUCTS

Create intelligent mobility solutions

Our clients expect intelligent and environmentally friendly mobility solutions from us. For this purpose, we develop attractive financial solutions and service features.

ENVIRONMENT

Our efforts towards sustainability

With systematic environmental measures we reduce the impact of our business. By doing so, we act in a sustainable manner to make an active contribution to the protection of our environment.



DIALOGUE

Live transparency

We live the dialogue and create transparency about what we do. Social acceptance and a continuous communication with our stakeholders are a basis for our success.



PEOPLE

Value and create new perspectives

For our employees we are a top employer, because we respect their interests and enable a joint collaboration. At our locations we play an active role in driving a sustainable development.

NABU* moorland conservation projects with high climate relevance – Volkswagen Financial Services is actively involved since 2009



Moorland protection = climate protection, because:

- **500** billion metric tons of CO₂ are bound in moors, which is equivalent to ...
- 30 % of the total carbon stored in the soil, twice as much as in all the world's forests put together.
- Since 2009, VW FS, together with NABU, has enabled the renaturation of over 6,000 hectares of moorland in five countries. This corresponds to around 8,400 football fields.



X 8,400





VW FS headquarters to become CO₂-neutral by 2023

- Environmental management system (DIN ISO 14001) implemented since 2014, certified annually by the German technical inspectorate TÜV.
- Electricity already being generated entirely from renewable energy sources.
- Committment to sustainable construction and building management, usage of the digital planning and construction method BIM (Building Information Modeling). Several buildings awarded the Sustainable Building Certificate from the German Sustainable Building Council (DGNB).
- The entire Braunschweig location is equipped with charging infrastructure for electric vehicles along with charging stations for e-bikes.











The Blue Fleet


With their Blue Fleet e-vehicles, VW FS are setting an example for the benefit of the environment

- The Blue Fleet includes Battery Electric Vehicle (BEV) Group vehicles that are leased to corporate and fleet customers by Volkswagen Leasing GmbH.
- Under the Blue Fleet label, VW FS bundle all their consulting and service offers relating to e-mobility.
- In proportion to the BEV vehicles of the Group leased by fleet customers, VW FS also invest in moorland conservation projects that have a positive impact on the climate.









Being a TOP employer is an important goal within the ROUTE2025 strategy

- A participant in the prestigious Great Place to Work employer competition since 2004, VW FS took first place in the category "Large companies with over 5,000 employees" in 2021 for the fifth time in a row.
- VW FS have also won European awards twice already.
- Many local VW FS companies also take part in national competitions in their own respective countries for which the employees are surveyed anonymously.



